WILLIAM HALTON PARKWAY

Directory

LEVEL 1

- CardioRespiratory Diagnostics C
- ConnectCare
- Emergency
- Food Court
- Footcare and Orthotic Centre
- Fracture Clinic
- Health Information Centre
- Imaging (X-Ray)
- Medical Surgical Outpatients B
- Oakville Hospital Foundation
- Outpatient Rehabilitation A
- Patient Relations
- Pre Admission Clinic B
- Security Services
- Specimen Collection B
- Spiritual Care, Meditation Room
- Work-Fit Total Therapy Wellness Centre A

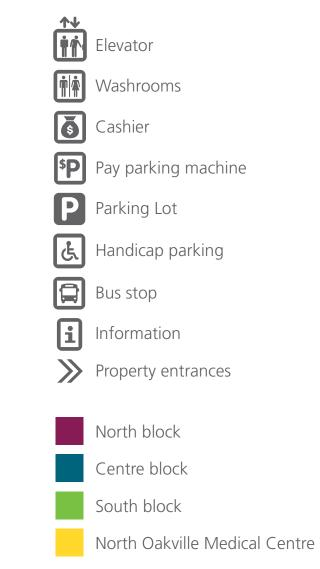




Oakville Trafalgar Memorial Hospital

Exemplary patient experiences, always.

Legend



Oakville Trafalgar Memorial Hospital

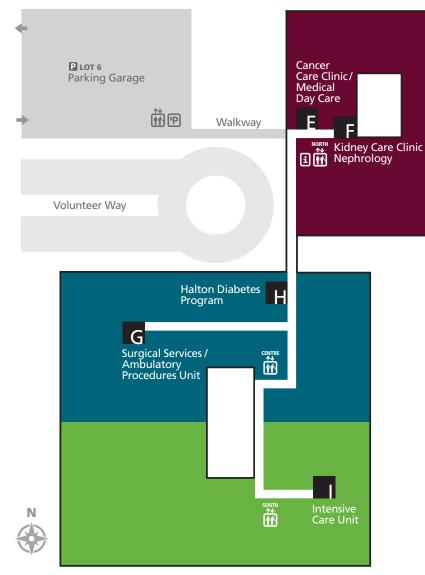
3001 Hospital Gate | Oakville, ON | L6M 0L8 905.845.2571 haltonhealthcare.com **f** Halton Healthcare **HaltonHlthcare**

(Dundas Street entrance only accessible by West bound traffic)

Level 2

Level 3

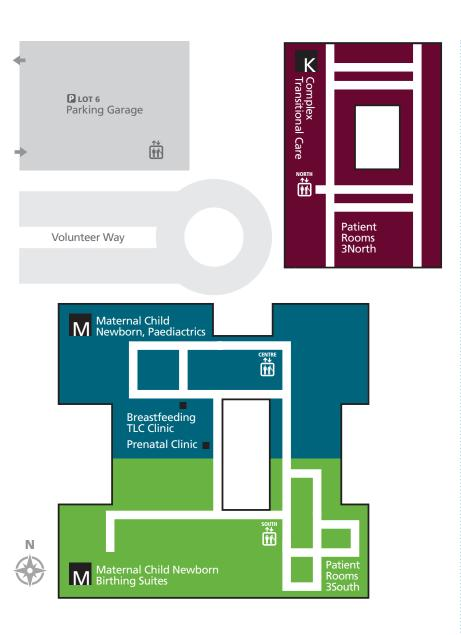
Level 4



- Ambulatory Procedures Unit G
- Cancer Care Clinic F
- Halton Diabetes Program H
- Intensive Care

LEVEL 2

- Kidney Care Clinic
- Medical Day Care
- Nephrology F
- Patient rooms: 2South 233-344
- Surgical Services G



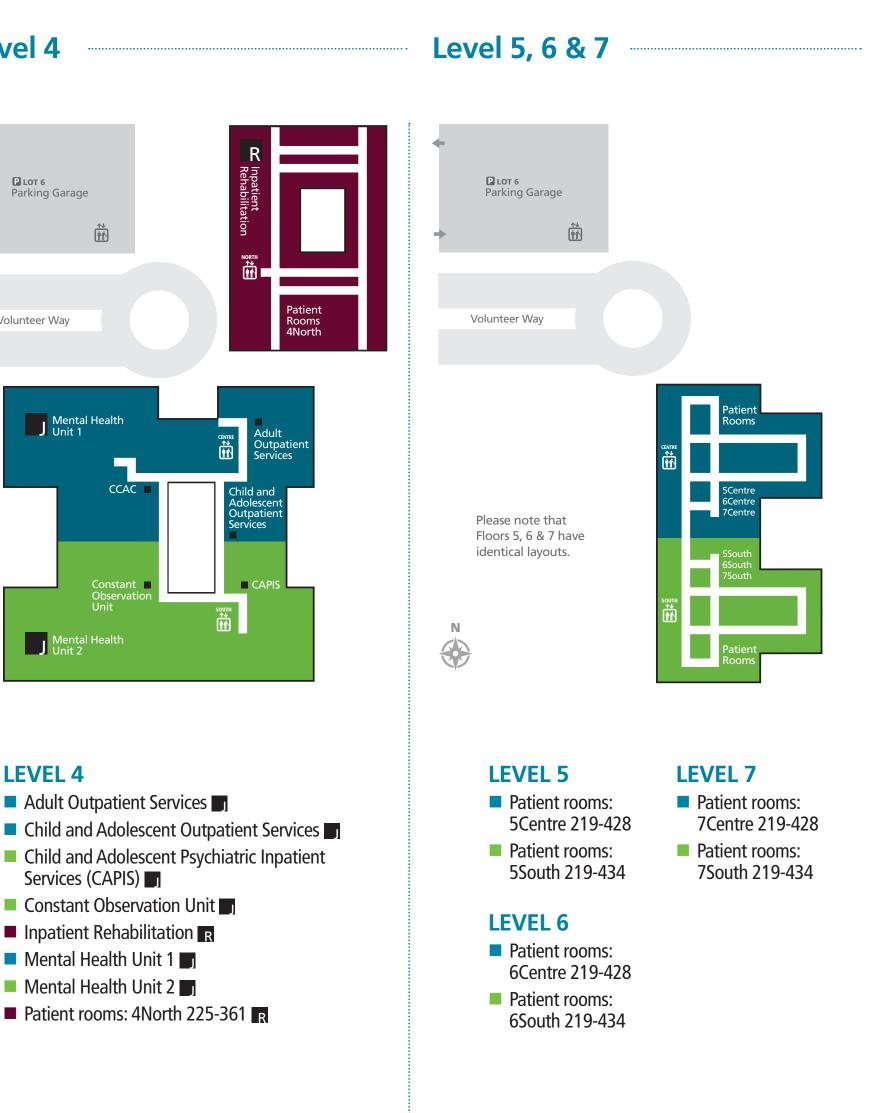
LEVEL 3

- Breastfeeding Clinic, TLC M
- Complex Transitional Care K
- Maternal Child Birthing Suite M
- Maternal Child Newborn M
- Paediatrics M
- Patient rooms: 3North 224-361
- Patient rooms: 3South 219-432
- Patient rooms: 3West 124-134 M
- Patient rooms: 3West 220-235 M
- Prenatal Clinic M
- Prenatal Ultrasound M

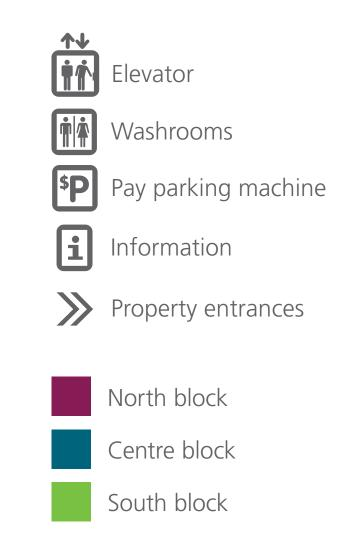


LEVEL 4

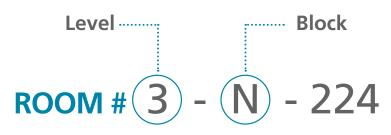
- Adult Outpatient Services
- Services (CAPIS)
- Constant Observation Unit
- Inpatient Rehabilitation R
- Mental Health Unit 1
- Mental Health Unit 2
- Patient rooms: 4North 225-361



Legend



What the numbers and letter mean:



Oakville Trafalgar Memorial Hospital

3001 Hospital Gate Oakville, ON L6M 0L8 905.845.2571 haltonhealthcare.com

f Halton Healthcare

HaltonHlthcare

Finding your way at OTMH

Welcome to the Oakville Trafalgar Memorial Hospital! This information sheet will provide you with directions to the following departments, clinics and services:



John Oliver Auditorium (I-C-201)

Step by step directions:

Driving:

- \Rightarrow Come along Dundas Street and turn onto Hospital Gate.
- \Rightarrow At the first set of lights please turn right onto Volunteer Way.
- ⇒ Park in Lot #7 (beside the Medical Office Building), In the event Lot #7 becomes full then please park in the multi-level parking garage, on levels 4, 5 or 6.
- \Rightarrow Enter the hospital using the West entrance or if you parked in the garage, exit the

parking garage at the first floor and proceed to the hospital through the enclosed walkway. When you enter the hospital turn right and proceed down the hallway and take the stairs to the main lobby.

 \Rightarrow The John Oliver Auditorium is located directly across from the main Information Desk.